

JOB SEARCH REPORT - APRIL 2020

Page 1 of 2 | Who are the people looking for work?

Users 5,638

FILTER

AGE GROUP

GENDER

TOOL

JOB-SEEKER REFERRALS

Job Postings 5,442

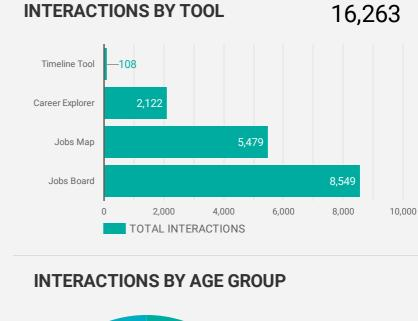
Employers 962

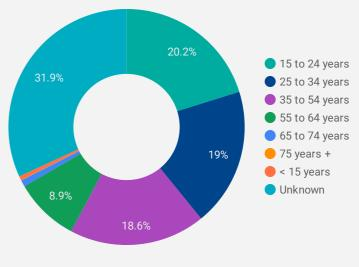
Services 53

ALL WEBSITE TRAFFIC BY LOCATION

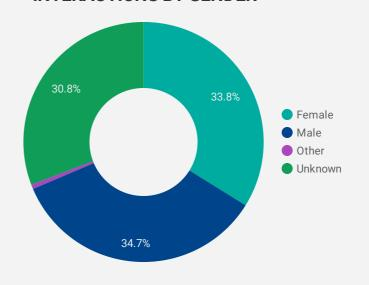
2. Toronto 487 1,81 3. Leamington 180 95 4. Lakeshore 178 85 5. LaSalle 133 81 6. Tecumseh 114 66 7. Amherstburg 104 56 8. Kingsville 91 55 9. Chatham-Kent 60 30 10. Essex 58 29 11. Brampton 59 26 12. Hamilton 65 21 13. Kawartha Lakes 12 19 14. Ottawa 35 17 15. (not set) 64 17 16. Burlington 10 16 17. Kitchener 44 13 18. Vancouver 5 12		City	Users	Pageviews *
3. Leamington 180 95 4. Lakeshore 178 85 5. LaSalle 133 81 6. Tecumseh 114 66 7. Amherstburg 104 56 8. Kingsville 91 55 9. Chatham-Kent 60 30 10. Essex 58 29 11. Brampton 59 26 12. Hamilton 65 21 13. Kawartha Lakes 12 19 14. Ottawa 35 17 15. (not set) 64 17 16. Burlington 10 16 17. Kitchener 44 13 18. Vancouver 5 12	1.	Windsor	2,900	16,073
4. Lakeshore 178 85 5. LaSalle 133 81 6. Tecumseh 114 66 7. Amherstburg 104 56 8. Kingsville 91 55 9. Chatham-Kent 60 30 10. Essex 58 29 11. Brampton 59 26 12. Hamilton 65 21 13. Kawartha Lakes 12 19 14. Ottawa 35 17 15. (not set) 64 17 16. Burlington 10 16 17. Kitchener 44 13 18. Vancouver 5 12	2.	Toronto	487	1,812
5. LaSalle 133 81 6. Tecumseh 114 66 7. Amherstburg 104 56 8. Kingsville 91 58 9. Chatham-Kent 60 30 10. Essex 58 29 11. Brampton 59 26 12. Hamilton 65 21 13. Kawartha Lakes 12 19 14. Ottawa 35 17 15. (not set) 64 17 16. Burlington 10 16 17. Kitchener 44 13 18. Vancouver 5 12	3.	Leamington	180	959
6. Tecumseh 114 66 7. Amherstburg 104 56 8. Kingsville 91 55 9. Chatham-Kent 60 30 10. Essex 58 29 11. Brampton 59 26 12. Hamilton 65 21 13. Kawartha Lakes 12 19 14. Ottawa 35 17 15. (not set) 64 17 16. Burlington 10 16 17. Kitchener 44 13 18. Vancouver 5 12	4.	Lakeshore	178	858
7. Amherstburg 104 56 8. Kingsville 91 58 9. Chatham-Kent 60 30 10. Essex 58 29 11. Brampton 59 26 12. Hamilton 65 21 13. Kawartha Lakes 12 19 14. Ottawa 35 17 15. (not set) 64 17 16. Burlington 10 16 17. Kitchener 44 13 18. Vancouver 5 12	5.	LaSalle	133	817
8. Kingsville 91 55 9. Chatham-Kent 60 30 10. Essex 58 29 11. Brampton 59 26 12. Hamilton 65 21 13. Kawartha Lakes 12 19 14. Ottawa 35 17 15. (not set) 64 17 16. Burlington 10 16 17. Kitchener 44 13 18. Vancouver 5 12	6.	Tecumseh	114	664
9. Chatham-Kent 60 30 10. Essex 58 29 11. Brampton 59 26 12. Hamilton 65 21 13. Kawartha Lakes 12 19 14. Ottawa 35 17 15. (not set) 64 17 16. Burlington 10 16 17. Kitchener 44 13 18. Vancouver 5 12	7.	Amherstburg	104	561
10. Essex 58 29 11. Brampton 59 26 12. Hamilton 65 21 13. Kawartha Lakes 12 19 14. Ottawa 35 17 15. (not set) 64 17 16. Burlington 10 16 17. Kitchener 44 13 18. Vancouver 5 12	8.	Kingsville	91	555
11. Brampton 59 26 12. Hamilton 65 21 13. Kawartha Lakes 12 19 14. Ottawa 35 17 15. (not set) 64 17 16. Burlington 10 16 17. Kitchener 44 13 18. Vancouver 5 12	9.	Chatham-Kent	60	307
12. Hamilton 65 21 13. Kawartha Lakes 12 19 14. Ottawa 35 17 15. (not set) 64 17 16. Burlington 10 16 17. Kitchener 44 13 18. Vancouver 5 12	10.	Essex	58	292
13. Kawartha Lakes 12 19 14. Ottawa 35 17 15. (not set) 64 17 16. Burlington 10 16 17. Kitchener 44 13 18. Vancouver 5 12	11.	Brampton	59	264
14. Ottawa 35 17 15. (not set) 64 17 16. Burlington 10 16 17. Kitchener 44 13 18. Vancouver 5 12	12.	Hamilton	65	215
15. (not set) 64 17 16. Burlington 10 16 17. Kitchener 44 13 18. Vancouver 5 12	13.	Kawartha Lakes	12	196
16. Burlington 10 16 17. Kitchener 44 13 18. Vancouver 5 12	14.	Ottawa	35	178
17. Kitchener 44 13 18. Vancouver 5 12	15.	(not set)	64	170
18. Vancouver 5 12	16.	Burlington	10	169
	17.	Kitchener	44	132
19. Mississauga 32 11	18.	Vancouver	5	120
	19.	Mississauga	32	119
20. Montreal 21 9	20.	Montreal	21	98
21. London 28	21.	London	28	83







INTERACTIONS BY GENDER



1 - 100 / 199 41,622

NOTE: The website data by location is data collected by Google Analytics and cannot be filtered using the age range, gender or tool filters at the top of the page.

Source: Job search data is collected from user interactions with the job finding tools on the www.workfocewindsoressex.com website.





JOB SEARCH REPORT - APRIL 2020

Page 2 of 2 | What kind of jobs are people looking for?

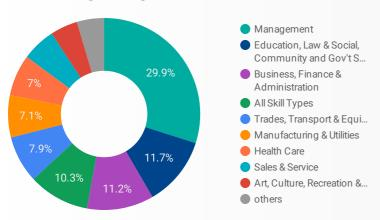
FILTER

AGE GROUP

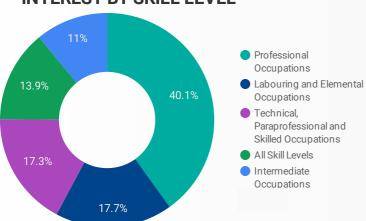
GENDER

TOOL

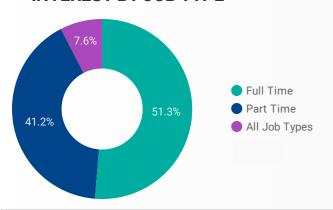
INTEREST BY SKILL TYPE



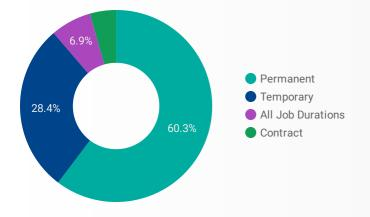
INTEREST BY SKILL LEVEL



INTEREST BY JOB TYPE



INTEREST BY JOB DURATION



TOP EMPLOYERS & AGENCIES

EMPLOYER	POSTINGS *
Windsor, Corporation of the City of	257
Windsor Women Working with Immigrant W	158
United Parcel Service	154
Loblaw Companies Limited	120
We Check	117
Mastronardi Produce Limited	105
PROSTAFF Employment Solutions	102
Home Depot of Canada Inc.	86
Shoppers Drug Mart / Pharmaprix	84
Belwood Poultry Ltd	84
Kelly Services (Canada), Ltd.	82
Chartwell Retirement Residences	75
Nature Fresh Farms Inc.	74
PetSmart Canada	71
CanadaSurveyJob	70

TOP OCCUPATIONS

4-DIGIT NOC CODE	POSTINGS *
Retail salespersons	525
Administrative assistants	470
Home support workers, housekeepers and rel	425
Other customer and information services rep	385
Delivery and courier service drivers	308
Transport truck drivers	291
Material handlers	280
Other labourers in processing, manufacturin	248
Accounting technicians and bookkeepers	245
Nursery and greenhouse workers	228
Light duty cleaners	222
Receptionists	215
Store shelf stockers, clerks and order fillers	202
Social and community service workers	188
Cooks	177