Workforce WindsorEssex **JOB SEARCH REPORT - MAY 2021**

Page 1 of 2 | Who are the people looking for work?

Users 6,434 **≜** 4.9%

-

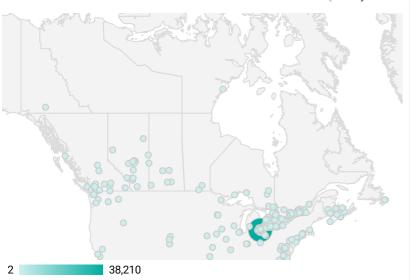
Services 30

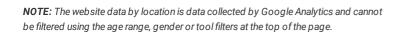
24,483

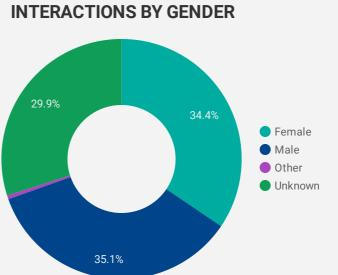
19,481

20,000

FIL	TER	AGE GROUP	-	GENDER		-		OL		
		RAFFIC BY LO	CATION	JOB-SE REFERF		Job Post 13,3		Employ		Serv 3
	City	Users	Pageviews			,.		.,		
1.	Windsor	2,704	21,1			IS BY T	001			24,4
2.	Toronto	608	2,9	0			OOL		4	24,4
3.	Leamington	170	1,4	5 Skills I	Library —	-786				
4.	Lakeshore	193	1,2							
5.	LaSalle	126	1,0	7 Career Ex	xplorer	—1,249				
б.	Hamilton	97	8	doL Job	os Map 2,	,950				
7.	Brampton	159	6		Board					19,
8.	Kingsville	85	6		0	5,00	10	10,000	15,0	
9.	Amherstburg	86	5	7	0	TOTAL IN			10,0	00
10.	Tecumseh	95	5	3						
11.	(not set)	258	4	5 INTER	RACTIO	NS BY	AGE G	ROUP		
12.	Chatham-Ken	t 36	3	9						
13.	Ashburn	359	3	9		17	.6%			
14.	Essex	16	2	5 28.6	5%		.0.0		15 to 2	-
15.	Quebec City	119	2	9					25 to 3 35 to 5	
16.	Ottawa	40	2	8					55 to 6	-
17.	Mississauga	60	1	9			19.2	. /0	65 to 7 75 year	-
18.	San Antonio	135	1	6 7.9%	6				< 15 ye Unknov	
19.	London	53	1	7					OnArio	
20.	Columbus	51	1	2		24.2%				
21.	Kitchener	43	1	5						
		1 - 100 ,	/ 337 <	INTER	RACTIO	NS BY	GENDE	R		







Source: Job search data is collected from user interactions with the job finding tools on the www.workforcewindsoressex.com website.





JOB SEARCH REPORT - MAY 2021

Page 2 of 2 | What kind of jobs are people looking for?

FILTER AGE_GROUP -	GENDER - TOOL	•					
INTEREST BY SKILL TYPE	TOP EMPLOYERS & AGENCIES	TOP EMPLOYERS & AGENCIES					
Management	EMPLOYER POSTIN	IGS 🔻					
16.9% Business, Finance & Administration	City of Windsor Employment and Training Services 38	1					
7.1% Education, Law & Social, Community and Gov't S		4					
7.2% • All Skill Types 15.5% • Health Care	Loblaw Companies Limited 30	5					
8.4% Manufacturing & Utilities Sales & Service	Windsor, Corporation of the City of 26	8					
8.9% 15.2% Natural & Applied Science Art, Culture, Recreation 8		6					
9.4% • Art, Curure, Recreation a	Unemployed Help Centre of Windsor Inc. (UHC) - H 24	5					
	Mastronardi Produce Limited 22	5					
INTEREST BY SKILL LEVEL	PROSTAFF Employment Solutions 18	8					
12.3%	St. Clair College of Applied Arts & Technology 16	5					
Professional Occupations	UPS Canada 13	1					
13.7% 31.2% Cocupations Labouring and Element Occupations	ntal Shoppers Drug Mart / Pharmaprix 13	0					
Technical, Paraprofessional and	McDonald's Restaurants 12	5					
Skilled Occupations Intermediate	Canadian Executive Search 12	0					
16.5% Occupations All Skill Levels	South Essex Community Council 11	8					

TOP OCCUPATIONS

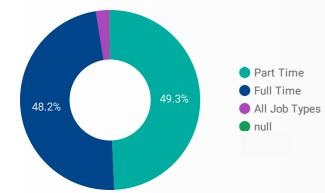
Greater Essex County District School Board

4-DIGIT NOC CODE	POSTINGS •
Administrative assistants	844
Other customer and information services represe	616
Retail salespersons	585
Material handlers	574
Food counter attendants, kitchen helpers and rela	508
Social and community service workers	444
Store shelf stockers, clerks and order fillers	395
Transport truck drivers	374
Delivery and courier service drivers	354
Home support workers, housekeepers and related	328
Cooks	307
Other labourers in processing, manufacturing an	307
General office support workers	304
Retail and wholesale trade managers	301
Janitors, caretakers and building superintendents	296

109

INTEREST BY JOB TYPE

26.3%



INTEREST BY JOB DURATION

