### Labour Force Survey Release Information

Windsor CMA

\*Includes Windsor, Lakeshore, LaSalle, Tecumseh, and Amherstburg

#### November 2018

Released December 7, 2018



October 2018: 6.9%

November 2018: 6.0%

Decreased 0.9%

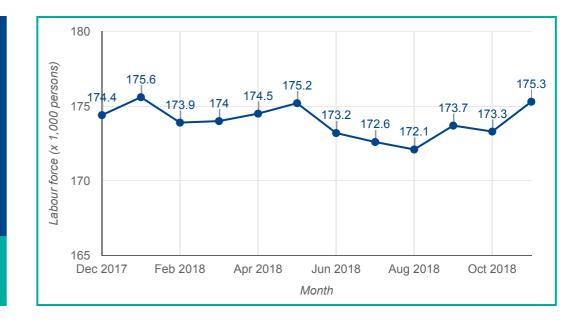


### Labour Force

October 2018: 173.3

November 2018: 175.3

Increased 2000

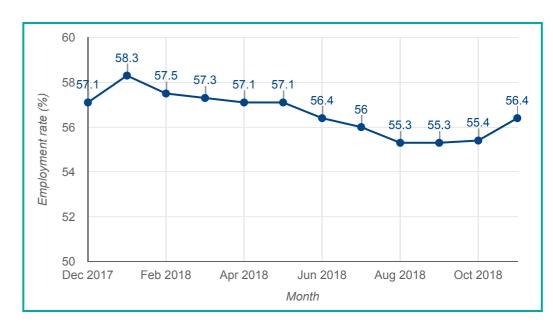


#### **Employment Rate**

October 2018: 55.4%

November 2018: 56.4%

Increased 1.0%



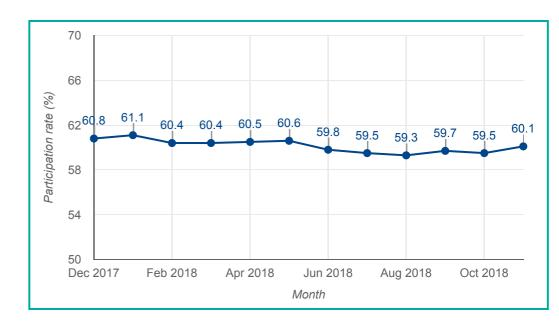


### Participation Rate

October 2018: 59.5%

November 2018: 60.1%

Increased 0.6%

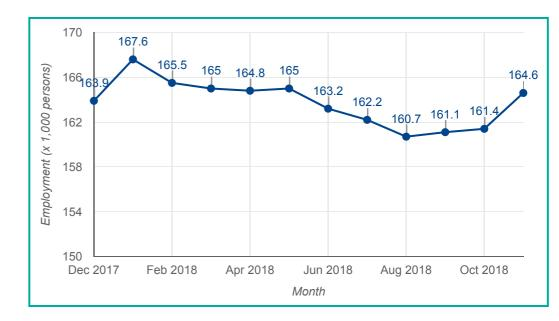


# Employment x1000 persons

October 2018: 161.4

November 2018: 164.6

Increased 3200



## Unemployment x1000 persons

October 2018: 12.0

November 2018: 10.6

Decreased 1400



#### Unemployment rate of Ontario: 5.6%

The Windsor CMA population increased by 400 in November, from 291,200 in October to 291,600 in November.

The labour force survey is seasonally adjusted, accounting and averaging for peaks in hiring around holidays, summer, etc.

The figures fall within a standard of error.

